ONE-TIME BID ABSTRACT				
JACKET : 402-909				
TITLE: Tax Package 1040-12 (rev 2018) - Direct S	hip			
CONTRACTOR	GROSS BID PRIC	E DISC /	DAYS	
LSC Communications	\$1,202,914.00	0%	0	



October 31, 2018

This is Amendment No. 1. The specifications in our invitation for bids on Jacket 402-909, scheduled for opening at 11:00am, are amended as follows:

- 1. The bid opening date remains November 6, 2018.
- 2. On Page 15 of 16 remove:

8.2--- Prices for Quantity Changes: Regardless of final page count, the price submitted in 8.2 will decrease/increase the original Purchase Order price by the difference between the bid quantity and the final quantity.

and insert:

8.2--- Prices for Quantity Changes: The price submitted in 8.2 will decrease/increase the original Purchase Order price by the difference between the bid quantity and the final quantity ordered.

All other specifications remain the same.

If amendment is not acknowledged on bid, direct acknowledgement to:

U.S. Government Publishing Office Bid Section, Room C848, Stop CSPS 732 North Capitol Street NW Washington, DC 20401-0001

Amended bid or acknowledgement must be submitted using the method(s) specified in the solicitation for bid submission. Telephone or e-mail submission is not acceptable.

BIDDER MUST ACKNOWLEDGE RECEIPT OF THIS AMENDMENT PRIOR TO BID OPENING. Failure to acknowledge receipt of amendment, by amendment number, prior to bid-opening time, may be reason for bid being declared nonresponsive.

Sincerely,

YVETTE VENABLE-BROOKS Contracting Officer

U.S. GOVERNMENT PUBLISHING OFFICE | Keeping America Informed | OFFICIAL | DIGITAL | SECURE 732 North Capitol Street NW, Washington, DC 20401-0001

http://www.gpo.gov | www.facebook.com/USGPO | twitter.com/USGPO

BID OPENING: NOVEMBER 6, 2018.

BIDS SHALL BE PUBLICLY OPENED AT 11:00 A.M., PREVAILING WASHINGTON, D.C. TIME.

ANY QUESTIONS BEFORE AWARD CONCERNING THESE SPECIFICATIONS CALL YVETTE VENABLE-BROOKS, AFTER AWARD, REFER ALL QUESTIONS TO YOUR CONTRACT ADMINISTRATOR WHOSE NAME APPEARS IN THE UPPER PORTION OF THE PURCHASE ORDER. (202) 512 1239. NO COLLECT CALLS.

FACSIMILE BID SPECIFICATIONS U.S. Government Publishing Office (GPO) Washington, D.C.

GPO CONTRACT TERMS: Any contract which results from this Invitation for Bid will be subject to the applicable provisions, clauses, and supplemental specifications of GPO Contract Terms (GPO Publication 310.2, effective December 1, 1987 (Rev. 01-18)) and GPO Contract Terms, Quality Assurance Through Attributes Program for Printing and Binding (GPO Publication 310.1, effective May 1979 (revised 8-02)).

NOTE: The GPO 910 "BID" Form is no longer required. Bidders are to fill out, sign/initial, all applicable pages.

BIDDERS, PLEASE NOTE: GPO has issued a new GPO Publication 310.2, GPO Contract Terms – Solicitation Provisions, Supplemental Specifications, and Contract Clauses (Rev 1-18). Prospective bidders should carefully read this publication as the applicable terms within become an integral part of this contract. The document is posted at https://www.gpo.gov/how-to-work-with-us/vendors/forms-and-standards along with a list of major revisions.

SPECIFICATIONS FOR CONTRACT PRINTING OF TAX PACKAGE 1040-12 FULL CARTONS SHIPPING/MAILING DIRECTLY TO TAC/POD AND TFOP DESTINATIONS FOR TAX YEAR 2018

Table of Contents

Section 1 SCHEDULE

- 1.1 Postaward Conference
- 1.2 Daily Production Report
- 1.3 Electronic Distribution Shipping Report (Form 2040)

Section 2 MATERIALS

2.1 Furnished by the Government2.2 Furnished by the Contractor2.3 JCP Standards2.4 Postage Statements/IRS Postal Forms

Section 3 PACKAGE SPECIFICATIONS

3.1 Item
3.2 Estimated Quantity
3.3 Trim Size
3.4 Estimated Number of Pages
3.5 Printing
3.6 Binding
3.7 Margin
3.8 Perforations
3.9 GPO Imprint Line
3.10 Electronic Proofs
3.11 Prior to Production Samples

Section 4 – PACKING/CARTONS/LABELING

4.1 Packing4.2 Cartons4.3 Labeling and Marking

4.4 Copies Damaged in Transit 4.5 Pallets

Section 5 - DISTRIBUTION

5.1 Domestic Mail (DM)
5.2 Small Package Carrier (SPC)
5.3 Motor Freight (MF)
5.4 Air Freight (if required)
5.5 Blue Label Copies

Section 6 - QUALITY ASSURANCE

6.1 Quality Assurance Levels and Standards

Section 7 – PRODUCTION SAMPLES

Section 8 – OFFERS (BIDS)

EXHIBITS

- Exhibit 1 Production and Mailing Report Exhibit 2 – Electronic Distribution/Shipping List Exhibit 3 – ELITE Core Record Layout Exhibit 4 – IRS Publishing Postage Report Exhibit 5 – Postage Statement—Package Services Exhibit 6 – IRS Carton Label Exhibit 7 – IRS Pallet Specs Exhibit 8 – Drop Shipment Plan Exhibit 9 – Drop Shipment Schedule
- Exhibit 10 UPS Email Section

CAUTION: The tax packages printed under this contract must not be mixed with tax packages printed under any other contract.

SCOPE: These specifications cover the printing and binding of approx. 12,465,340 (includes 200 Blue Labels) tax packages packing into approx. 32,804 cartons and shipping/mailing to approx. 5,131 destinations. Each tax package contains 16 pages requiring a vertical perforation on the fold through all eight (8) leaves along the entire bind side. In addition, contractor will have to create mailing and shipping labels; address, label and pack cartons; palletize, stage, and mail/ship via Parcel Select, Small Package Carrier, Motor Freight, and Air Freight (if req'd).

NOTE: Due to the numerous exhibit pages in this specification, the exhibits will not be accessible via the Internet. A complete copy of the specifications including exhibit pages may be obtained by contacting GPO's bid room @ (202) 512-0526.

CHANGES IN QUANTITY: The Government, for the FINAL IRS QUANTITY, may submit increases or decreases of up to 30% of the total estimated quantity until the date specified in the schedule listed below under "Government Furnished Materials". These quantity adjustments may be made via email and will be the FINAL quantity. These adjustments will not change the scheduled turnover dates. Billing adjustments for scheduled quantity changes (+ or -) will be at the contractor's quoted "ADDITIONAL RATE". If no changes have been received by the scheduled date for final quantity adjustments, the bid quantities will stand as the FINAL contract quantity.

NOTE: <u>Must be full **Final** Quantity to all consignees.</u> **No** shortages will be allowed. However, the Government reserves the right to accept or reject overages.

Section 1 - SCHEDULE

Date Event

11-6-2018 Bid Opening

11-8-2018 Purchase Order and camera copy for Blue label.

NOTE: Immediately upon award contractor must notify Terri Skyrm at <u>Theresa.L.Skyrm@irs.gov</u> to provide two (2) or less email addresses for the IRS electronic files to be furnished.

Negotiated If required, Postaward Conference must be held by contractor via telephone conference.

12-11-2018 Pdf print repro for 16-page Tax Package 1040-12 and final distribution list (IRS Form 2040) to contractor via email.

01-04-2019 Drop Shipment Plan due from contractor (if req'd).

01-16-2019 Start to ship/mail date. Contractor must ship **all TAC/POD** destinations. See "DISTRIBUTION". If authorized by the Government, contractor may start to ship earlier. In addition, contractor must send **5 production samples** overnight by traceable means to the Lanham, MD address, Attn: Terri Skyrm. See Section 7 "PRODUCTION SAMPLES".

01-18-2019 Ship/Mail complete date. All remaining destinations (TFOP) plus 200 blue labels must ship/mail. See "DISTRIBUTION". If authorized by the Government, contractor may ship complete earlier.

01-23-2019 Drop Shipment Schedule due from contractor (if req'd)

The Government will attempt to meet the schedules as stated in these specifications. However, uncontrollable circumstances such as Congressional Legislation may delay the furnishing of printing media. In such event, the schedule will be adjusted in accordance with contract terms.

Unscheduled material such as shipping documents, receipts or instructions, delivery lists, labels, etc., will be furnished per the "Schedule" or shortly thereafter. In the event such information is not received in due time, the contractor will not be relieved of any responsibility in meeting the shipping schedule because of failure to request such information.

1.1 <u>POSTAWARD CONFERENCE</u>: Unless waived by the Contracting Officer, the total requirements of the job as indicated in these specifications will be reviewed by Government representatives with the contractor's representatives via teleconference, as indicated in the schedule previously cited. The purpose of the conference will be to discuss and review all aspects of the contractor's internal and external operations required to complete this contract. The items to be discussed are:

- 1) Processing and sorting electronic distribution files
- 2) Scheduled start-up dates for all phases of production
- 3) Coordination/communication from one production phase to another
- 4) Who will be responsible for each phase
- 5) How will subcontractors be involved and kept informed (if applicable)
- 6) Specific production dates of all subcontractors (if applicable)
- 7) How the product will be staged and mailed/shipped
- 8) Any other special requirements which are specific to this

Attending the conference will be representative(s) from the Internal Revenue Service and possibly representative(s) from the Government Publishing Office. To establish coordination of all required operations, a representative from all subcontractors involved must be present as well as representatives from each involved production area for the primary contractor.

1.2 DAILY PRODUCTION REPORT: Contractor must provide daily production information on Form 9659 "Production and Mailing Report" (see Exhibit 1) and email Form 9659 each workday, by 1:00pm (Eastern Standard Time), to <u>Theresa.L.Skyrm@irs.gov</u>.

1.3 <u>ELECTRONIC DISTRIBUTION/SHIPPING REPORT (Form 2040)</u>: Distribution/Shipping List is used for larger shipment address information, shipping verification, updating IRS' databases, and to inform the destination(s) of the shipping and quantity status. See Exhibit 2.

The contractor MUST update the Electronic Form 2040 and transmit via email to IRS, every day the product ships, on a computer using a "full version" of Adobe Acrobat 9.0 Professional (or more recent) software. Any delay or missed input could result in delay of payment. The contractor must update the Shipping Status, Ship Quantity and Date Shipped fields with their information as per instructions included in Form 2040 PDF. If there is any information missing or incorrect, please contact Terri Skyrm at <u>Theresa.L.Skyrm@irs.gov</u>.

SECTION 2 – MATERIALS

2.1 FURNISHED BY THE GOVERNMENT:

One (1) print pdf in pagination order with fonts embedded and generated from Adobe Acrobat 9.0 or later via email. DO NOT UNEMBED FONTS. This may result in loss of data. The pdf is backward compatible to Adobe Acrobat 8.0. Contractor is cautioned that furnished fonts are the property of the Government and/or it's originator. Using fonts on any job other than the one for which the fonts were submitted violates copyright law. All furnished fonts are to be eliminated from the contractor's archive immediately after completion of the contract.

Two (2) distribution files (1-TAC/POD; 1-TFOP addresses) created in a comma delimited (.csv) format via email. The contractor must import text from various areas within the files into their own software program to create mailing/shipping address labels required for this contract. The files will contain account number, recipient's name, complete address, telephone number (if furnished) and suggested transportation mode for each destination. The transportation modes will consist of Domestic Mail (DM), Small Package Carrier (SC), Motor Freight (MF---if required), and Air Freight (AF—if required). See Exhibit 3.

IRS fillable pdf Forms 9659 (Production and Mailing Report), Form 13456 (Publishing Postage Report), and Form 6153 (IRS carton label), will be emailed to the contractor shortly after award. **See Exhibits 1, 4, and 6.**

IRS fillable Form 2040 (Electronic Distribution/Shipping Report) will be emailed to the contractor by the date cited in the "Schedule". See Exhibit 2.

USPS Form 3615 (Mailing Permit Application and Customer Profile) will be furnished if this form is not currently on file with the Post Office the contractor will use.

IRS G-48 "Postage & Fees Paid" mailing indicia via email.

Small Package Carrier (SPC) IRS Account Number will be furnished to the contractor if the contractor does not have an IRS Account Number established and currently active. Contractor must only use this account number for the shipping of IRS copies.

If required, Internal Revenue Bills of Lading (IRBLs) will be furnished to the contractor via email.

IRS Pallet Specifications (see Exhibit 7).

2.2 <u>FURNISHED BY CONTRACTOR</u>: All materials and operations, other than those listed under "GOVERNMENT TO FURNISH", necessary to produce the product in accordance with these specifications.

Intelligent Mail package barcode (IMpb): Contractor must be an approved USPS Full Service Intelligent Mail package barcode (IMpb) provider. Contractor must meet all IMpb preparation and postage documentation requirements as required in the Domestic Mail Manual at time of mailing. All mail must be presented under the contractor obtained Mailer ID (**no exceptions**). Contractor must sort mail to effectively maximize all USPS eligible discounts.

Electronic Prepress: Prior to image processing, the contractor shall perform a basic check (preflight) of the furnished publishing files to assure correct output of the reproduction image. Any errors or data corruption that might interfere with proper file image processing must be reported immediately to Terri Skyrm at <u>Theresa.L.Skyrm@irs.gov</u>. This preflight should identify any problem areas with the digital file submission and should include, but not be limited to, missing or damaged fonts, improper trim size and/or margins, only low-resolution files are included for illustrations, and improper color definition.

Contractor must supply all necessary trapping, set proper screen angles and screen frequency, and define file output selection for the imaging device being utilized. Furnished files must be imaged as necessary to meet the assigned quality level.

The contractor is responsible for adjusting copy for trim size and binding style.

All electronic files generated must be produced on a high-resolution output device producing quality equal to or better than an image resolution of 1200 dpi. Adjustments to the margins and/or images may be required by the contractor to meet required specifications.

All halftones are to be 110-line screen or finer.

Contractor is required to have Internet access provided through their Internet Service Provider (ISP) with email and a web browser equivalent to Internet Explorer 6.0. The contractor is also required to have Adobe Acrobat 9.0 Professional (or more recent) software (*not Adobe Reader*) and the capability to receive and open file attachments compressed into a Zip (.zip) file format. The contractor must furnish no more than two (2) addresses for the IRS to email all electronic files to avoid any lapse in service.

Any use of public address or web-based mail servers (i.e. Hotmail, Yahoo, Juno etc.) IS Forbidden.

2.3 <u>JCP STANDARDS</u>: The specifications of all papers furnished must be in accordance with those listed herein or listed for the corresponding JCP Code numbers in the "Government Paper Specification Standards No. 12" dated March 2011.

Government Paper Specification Standards No. 12 - <u>http://www.gpo.gov/pdfs/customers/sfas/vol12/vol_12.pdf</u>.

White Writing, basis weight: 20lbs. per 500 sheets, "17 x 22", must equal JCP Code D10. All paper used in each copy **must be of uniform shade**. In addition, the weight of the writing paper must remain constant throughout the entire run.

2.4 POSTAGE STATEMENT/IRS POSTAL FORMS: The contractor must complete and submit via email a portable document file (PDF) to the IRS within three (3) workdays after the final turnover of mail packages to the USPS. The PDF should be sent in a single email when possible and the total file size of the e-mail must be less than 10 MB. If the email size

exceeds 10 MB, then multiple emails must be used. Form 13456 is provided as a fillable PDF file. The IRS will complete the fields, in the "IRS Use Only" section of the form prior to e-mailing the form to the contractor. If there is any information missing or incorrect, please contact Terri Skyrm at <u>Theresa.L.Skyrm@irs.gov</u>

The PDF submitted to the IRS must contain Form 13456 and all related postal paperwork that has been combined into a single PDF. Scanning Form 13456 is NOT ALLOWED. Please fill out the provided PDF file for Form 13456, add the postal paperwork (which can be scanned) to the PDF file, save it and submit it to IRS.

The contractor must complete Form 13456 per the supplied instructions on the form and enter accurate information in the following fields: Name of contractor, Contact person at contractor, Telephone number of contact person, e-mail of contact person, Number of pages in the combined email, Date the email was sent, and the Wave/Phase Number (if applicable). The Wave/Phase number is used to show the number of mailings in the event of staggered shipments for one requisition. In addition, the contractor is responsible for capturing six (6) data elements from every postage statement (i.e. USPS Form 3602, 3602-R, 3600) and entering this information in the appropriate places on Form 13456. The six (6) elements are: (1) Zip Code of Post Office used for mailing, (2) Date on Postage Statement, (3) Pieces Mailed, (4) Copies Mailed, (5) Postage Amount, and (6) Postage Statement Type. **See Exhibit 4.**

Prior to emailing the combined PDF file, the contractor must rename the file. The file must be named using 9 digits of the Requisition Number, Post Office Zip Code, (first) Mailing Date, (last) Mailing Statement Date and .pdf (see below). In the event both mailing statement dates are the same, the first and last dates in the file name can also be the same.

Examples: For requisition number 2010-12345, the file name will be: 2010-12345_16625_01-02-10_01-15-10.pdf

If the file size is 10MB or larger, the contractor must create multiple PDF files and add a suffix to the file name starting with the letter "a" then "b", etc. (i.e. 2017-12345_16625_01-02-10_01-02-17a.pdf). The contractor is also responsible for the accuracy of the information returned to the IRS. Any delay or missing data could result in a delay of payment.

• All Postage Statements (i.e. USPS Forms 3600s, 3602s, 3605s and USPS Form 8125, PVDS) must contain the IRS Agency Cost Code "67039" in the "Federal Agency Cost Code "box. The GPO Jacket Number must be included in the mailer information located in the upper portion of the postage statement. **See Exhibit 5.**

The email must contain only Form 13456 and associated postage statements for the designated requisition number. Contractor must not combine postage associated with multiple print order/requisition numbers in a single email transmission. The PDF must be emailed to postage@publish.no.irs.gov., and <u>Theresa.L.Skyrm@irs.gov</u>.

SECTION 3 - PACKAGE SPECIFICATIONS----

3.1 ITEM: Tax Package 1040-12 (rev 2018)—Direct Ship

Tax Package contents: Pages 1 and 2; Form 1040--pages 3 & 4; Form 1040 (Schedule 1)--pages 5 & 6; Form 1040 (Schedule 2)—pages 7 & 8; Form 1040 (Schedule 3)—pages 9 & 10; Form 1040 (Schedule 4)—pages 11 & 12; Form 1040 (Schedule 5)—pages 13 & 14; and Form 1040 (Schedule 6)—pages 15 & 16.

3.2 **<u>QUANTITY</u>** (estimated): Approximately 12,465,340 (incl 200 blue labels) IRS copies.

3.3 <u>TRIM SIZE</u>: The maximum tax package trim size is $8-1/2 \times 11^{\circ}$. The minimum tax package trim size 8-1/4 to $8-1/2^{\circ} \times 10-7/8$ to 11° .

3.4 NUMBER OF PAGES: Sixteen (16).

3.5 PRINTING:

Pages one (1), three (3), and four (4) in the tax package print head-to-head in black and Pantone's 3005 (blue). Halftone is required on page one (1).

Page two (2) and pages five (5) through sixteen (16) in the tax package print head-to-head in black ink only.

Contractor will be required to underlay tones for screen backgrounds equal to 10% tone of a 110-line screen (may be simulated) and perform simple color separations.

3.6 MARGINS:

Pages 1 and 2: 3/8" head margin, unless otherwise furnished in electronic file; center left and right.

Pages three (3) through sixteen (16): 1/2" head to black ink (image) on the Face and centered left and right.

Contractor must follow the head margins for the **Back** of pages three (3) through sixteen (16) per the furnished electronic file.

3.7 <u>**BINDING:**</u> Saddle-wire stitch in two (2) places and trim three (3) sides. Each product must contain complete four-page signatures after trimming. Single leaves connected with a lip (i.e., binding stub) to the left or right side of stitches **WILL NOT** be allowed.

All binding will be on 10-7/8 to 11" dimension, as applicable.

3.8 <u>PERFORATIONS:</u> All pages require a vertical perforation on the fold along the entire 10-7/8 to 11" bind dimension. Perforations must be slit or slot (not pinhole) and must allow for easy and clean separation of pages. Perforation must be of sufficient strength to prevent separation during normal handling and shipping.

3.9 <u>GPO IMPRINT LINE</u>: Contractor must set and insert a GPO imprint line on each form, per GPO Pub. 310.2 (page 16). Identification markings such as register marks, commercial identification marks of any kind, etc., except GPO imprint, form number, and revision date, carried in the electronic files, must not print on finished product.

<u>3.10 ELECTRONIC PROOFS</u>: Contractor must email a soft proof using the same Raster Image Processor (RIP) that will be used to produce the final product. Proof must be emailed to <u>Theresa.L.Skyrm@irs.gov</u> as soon as the contractor deems necessary to comply with the shipping schedule in the contract. Email must include the Jacket and Requisition Number.

Proof will be evaluated for image position, margins, pagination, location of perforations, and final trim size. All elements of the product must remain legible. Proof will be withheld not more than two (2) workdays from receipt in the IRS to receipt via email in the contractor's plant. Contractor must not print prior to receiving an "Ok-to-Proceed".

If any contractor's errors are serious enough in the opinion of the GPO to require revised proofs, the revised proofs are to be provided at no expense to the Government. No extra time can be allowed for this reproofing; such operations must be accomplished within the original production schedule allotted in the specifications.

3.11 <u>**PRIOR TO PRODUCTION SAMPLES:**</u> Prior to the commencement of production of the contract production quantity, the contractor shall submit 10 samples via traceable means to: IRS/NCFB, 5000 Ellin Road, Attn: Terri Skyrm, C6-446, Lanham, MD 20706.

NOTE: Contractor must email Terri Skyrm at <u>Theresa.L.Skyrm@irs.gov</u> with the carrier's name and tracking number at least 24 hours in advance of shipping samples.

These samples will be tested for conformance of material(s) and will be tested for usage on the specified equipment and/or for construction. The container and accompanying documentation shall be marked PRIOR TO PRODUCTION SAMPLES and shall include the GPO jacket and purchase order numbers. The samples must be submitted in sufficient time to allow Government testing of the samples and production and shipment in accordance with the shipping schedule.

The Government will approve, conditionally approve, or disapprove the samples within two (2) workdays of the receipt thereof. Approval or conditional approval shall not relieve the contractor from complying with the specifications and all other terms and conditions of the contract. A conditional approval shall state any further action required by the contractor. A notice of disapproval shall state the reasons therefor. Contractor will receive an approval, conditional approval, or disapproval of the samples via email.

If the samples are disapproved by the Government, the Government, at its option, may require the contractor to submit additional samples for inspection and test, in the time and under the terms and conditions specified in the notice of rejection. Such additional samples shall be furnished, and necessary changes made, at no additional cost to the Government and with no

extension in the shipping schedule. The Government will require the time specified above to inspect and test any additional samples required.

In the event the additional samples are disapproved by the Government, the contractor shall be deemed to have failed to make delivery within the meaning of the default clause in which event this contract shall be subject to termination for default, provided however, that the failure of the Government to terminate the contract for default in such event shall not relieve the contractor of the responsibility to deliver the contract quantities in accordance with the shipping schedule.

In the event the Government fails to approve, conditionally approve, or disapprove the samples within the time specified, the Contracting Officer shall automatically extend the shipping schedule in accordance with Contract Clause 12, "Notice of Compliance with Schedules," of GPO Contract Terms (GPO Publication 310.2, effective December 1, 1987 (Rev. 01-18)).

Manufacture of the final product prior to approval of the samples submitted is at the contractor's risk. Samples will not be returned to the contractor. All costs, including the costs of all samples shall be included in the contract price for the production quantity.

All samples shall be manufactured at the facilities in which the contract production quantities are to be manufactured.

SECTION 4 – **PACKING/CARTONS/LABELING/ADDRESSING/PALLETIZING FOR IRS COPIES:**

4.1 <u>PACKING</u>: Pack approximately 12,465,340 (incl blue labels) tax packages into approximately 32,804 shipping containers. Each carton must contain 380 tax packages and packed in two (2) even stacks of 190 tax packages each with full size corrugated boards on top and bottom of stacks. Containers must be packed solid to avoid copies being damaged during transit. Container weight must not exceed 32lbs when fully packed.

4.2 <u>CARTONS</u>: Cartons must be corrugated or solid fiber shipping containers, 1380 kPa (200 psi) minimum bursting strength and minimum edge crush strength of 35 psi. Bottom flaps must be glued or sealed with polyester tape 2 to 3" width, minimum 12 kNm (65 lbs./inch) transverse tensile strength). Top flaps of cartons must be securely sealed at top with 2 to 3" paper or polyester tape (not reinforced). Cartons must be packed solid. Cartons must not have excessive air space (dunnage) when fully packed to prevent crushing or deformation. Cartons must not open nor split during transit through the motor freight/airfreight carrier delivery systems.

Stapling of top or bottom flaps on cartons, furnishing cartons with separate lids, overstuffing or crowning cartons, and sealing cartons with plastic strapping is strictly prohibited.

If carton weight exceeds 32lbs when fully packed, contractor must email Terri Skyrm at <u>Theresa.L.Skyrm@irs.gov</u> for resolution prior to packing. Carton filler (if necessary) must be composed of material that can be easily removed without damaging contents. Packing peanuts or beads are strictly prohibited. Contractor must determine exact dimensions of carton in accordance with the trim size and weight of product produced. The exterior dimensions of all cartons must not exceed 17-1/2" (L) x 11-1/2" (W) x 9" (D).

4.3 LABELING/MARKING: EACH carton must contain an IRS carton label Form 6153 (see Exhibit 6) generated from the provided pdf. Handwritten labels and contractor stream-lined or recreated labels are strictly prohibited. Contractor is required to produce the appropriate number of IRS carton labels needed for this contract on white paper or white adhesive label stock, in black ink, and reproduced the same size as the pdf provided. The completed IRS carton label must be affixed securely to one end of the carton only (never on top, long-side, or bottom). The IRS carton label MUST NEVER be affixed such that it extends over the edge and onto an adjacent side.

For all IRS carton labels (Form 6153), the contractor is required to update/enter the Carton # of # for each address; the "To (Consignee---complete address)"; and the "From---contractor's address," fields electronically in black ink, and minimum 12pt type. If the remaining fields on the furnished IRS carton label are blank, or the quantity stated on the carton label is not the same quantity being packed within the carton, the contractor must notify Terri Skyrm @ **Theresa.L.Skyrm@irs.gov** to resolve the discrepancy prior to packing.

If pallets are required, and in addition to a completed IRS Form 6153 being applied to each carton, **contractor must securely affix a completed IRS carton label to all four sides of the stretch wrap and to the top of each pallet.** In addition, the labels affixed to cartons on pallets must be facing out to be easily read, once palletized.

Small Package Carrier (SPC) Labeling: In addition to the IRS container label (Form 6153), a contractor created SPC label must be securely affixed to EACH carton shipping via SPC. The SPC label must be affixed securely to the TOP of the

container. The SPC carton label MUST NEVER be affixed such that it extends over the edge and onto an adjacent side.

Currently, IRS uses UPS as the Small Package Carrier. Contractor MUST generate UPS shipping labels electronically. It is the responsibility of the contractor to be familiar with electronic shipping methods via UPS. There are many ways to generate electronic shipping labels, either through a UPS shipping system (UPS WorldShip System or UPS Internet Shipping), or a 3rd Party Shipping Software (Pitney Bowes Shipping Software, etc.).

From the furnished distribution (.csv) files, the contractor must image/print approximately 10 lines, in black ink, on each SPC label. Imaging/Printing on each SPC label consist of: recipient's account number on first line (i.e. TF 123456A or p123456789); recipient's name, and 10-digit telephone number (if supplied) on second line; recipient's street address on third line; recipient's city and state on fourth line; Bloomington, IL return address in top left-hand corner of all SPC and USPS labels; and two (2) reference lines at bottom of SPC label.

Contractor must image/print in black ink the following return address on all contractor created UPS and USPS labels:

Internal Revenue Service National Distribution Center 1201 N. Mitsubishi Motorway Bloomington, IL 61705-6613.

Imaging/Printing of UPS labels must meet all UPS requirements and regulations at time of shipping.

UPS shipping systems provides two (2) reference fields that are required to be imaged or printed in black ink on each label created by the contractor. Reference fields 1 and 2 below must be imaged or printed in black ink, minimum 12pt type.

- 1. Reference Field 1: IRS requisition number and GPO jacket number (i.e. 18-07914/402-909)
- 2. Reference Field 2: TAC or TFOP (as applicable)

USPS Parcel Select Labeling: In addition to the IRS container label (Form 6153), a contractor created Parcel Select mailing label must be securely affixed to the TOP of the carton. The USPS mail label MUST NEVER be affixed such that it extends over the edge and onto an adjacent side

In addition to the "Postage and Fees" mailing indicia, the contractor must image/print approximately twelve (12) lines from the furnished distribution (.csv) files in black ink, minimum 12pt type, on each USPS label. Imaging/Printing on each USPS label consist of: recipient's account number on first line (i.e. p123456789 or TF123456A); recipient's name, and 10-digit telephone number (if supplied) on second line; recipient's street address on third line; recipient's city and state on fourth line; Intelligent Mail parcel barcode (IMpb) created by the contractor per the Domestic Mail Manual (DMM) requirements at time of mailing; Bloomington, IL return address in top left-hand corner of all USPS labels; Penalty for Private Use \$300 under return address; and two (2) reference fields at bottom of USPS label.

The two (2) reference fields required at the bottom of each USPS label are:

- 1. Reference Field 1: IRS requisition number and GPO jacket number (i.e. 18-07914/402-909)
- 2. Reference Field 2: TAC or TFOP (as applicable)

Caution: In the event that cartons are mislabeled, incorrect carton labels and/or incorrect pallets are utilized, cartons are crushing, collapsing, or bursting due to the cartons not being packed per contract, labels are not securely affixed to the cartons/pallets or labels are affixed to the incorrect area of the cartons/pallets, cartons are not layered correctly on the pallets, pallets are not wrapped properly and securely, the shipment will either be returned to the contractor to be corrected/replaced or the contractor will be required to make the corrections/replacements on site, with all costs borne by the contractor. Contractor must make all corrections and/or replace all damaged materials within 24 hours of notification via email. If the corrections and or replacements are not completed by the contractor within 24 hours of notification, the Government will hire an outside vendor to make all corrections and/or replacements (except printed product contained within cartons) and the contractor will borne all costs incurred by the Government.

4.4 <u>COPIES DAMAGED IN TRANSIT</u>: CONTRACTOR MUST REPLACE AND SHIP ALL COPIES DAMAGED IN TRANSIT WITHIN 24 HOURS OF DEFICIENCY NOTIFICATION, VIA OVERNIGHT DELIVERY. CONTRACTOR WILL BE NOTIFIED OF THE DEFICIENCY VIA EMAIL. CONTRACTOR WILL INCUR ALL CHARGES TO REPLACE AND SHIP DAMAGED COPIES.

4.5 <u>PALLETS</u>: All shipments to a single destination weighing more than 750lbs., require pallets. Pallets must be type III and must conform to Federal Specifications NN-P-71C, and any amendments applicable except for dimensions and single center stringer. Pallets must be 48" in length, 40" in width, and must not exceed 5" in height. Full entry MUST be on the 40" width. **See Exhibit 7**. Strict adherence to these dimensions is necessary to accommodate storage requirements as well as ease of packing into freight carrier trailers. Cartons shall be stacked on pallets using a reverse layer pattern, 9 cartons per layer, with a maximum height of 55", including pallet. **Each carton contained on a pallet must show the completed IRS label (Form 6153) on the exposed side, once palletized.** Cartons must be fastened securely to the pallet in a manner that will prevent movement during transit but permit ready removal, without damage to the cartons, at destinations. The use of metal strapping or pallet caps for securing material on pallets is **strictly prohibited. NOTE:** More than one partial pallet per destination is **strictly prohibited.**

Bill of materials list: A list must be compiled detailing the items on each truck and the quantities per item. Each pallet must be identified on two sides with a minimum 3" high number in black. The number on the pallet must correspond to the number on the list. The list is to be on a bright color stock and inserted into a minimum 4 x 4" plastic sleeve or on white stock and inserted into a bright colored sleeve and affixed to the last pallet on each truck.

DOUBLE-STACKING PALLETS WHEN LOADING INTO TRUCK/TRAILER FOR SHIPPING IS *STRICTLY PROHIBITED*.

<u>SECTION 5 – DISTRIBUTION (MAILING/SMALL PACKAGE CARRIER/MOTOR FREIGHT/AIR FREIGHT):</u>

Approx. 12,465,140 (excludes 200 "Blue Label copies") tax packages ship/mail f.o.b. contractor city to approx. 5,130 destinations.

Unless otherwise specified in writing from the IRS, the contractor must ship/mail f.o.b. contractor city in the following sequence:

(1st) **TAC/POD** (i.e. accounts appearing in file as "p123456789") destinations must ship/mail complete by January 16, 2019. In addition, destinations furthest from contractor's shipping location must ship first; destinations closest to contractor's shipping location must ship last. Approximately 1,777,640 tax packages must ship/mail f.o.b. contractor's city to approximately 330 destinations.

(2nd) **TFOP** (i.e. accounts appearing in file as "TF123456A") destinations must ship/mail complete by January 18, 2019. In addition, destinations furthest from contractor's shipping location must ship first; destinations closest to contractor's shipping location must ship last. Approximately 10,687,500 tax packages must ship/mail f.o.b. contractor's city to approximately 4,800 destinations.

Contractor must ship 200 "Blue Label" (included) copies f.o.b. contractor city via IRS furnished SPC account number.

NOTE: If there is a discrepancy between the suggested transportation mode indicator in the furnished distribution files and the contract specifications, contractor must immediately notify Terri Skyrm at <u>Theresa.L.Skyrm@irs.gov</u> for resolution prior to labeling and shipping.

If contractor ships or mails incorrectly, contractor will borne all additional costs incurred by the Government.

All expenses incidental to picking up GPO government furnished materials and furnishing 10 prior to production samples and 5 production samples to Lanham, Maryland, must be borne by the contractor.

5.1 <u>DOMESTIC MAIL (DM)</u>: Mailings must be made at Parcel Select DNDC/DSCF Presort and Parcel Select postage rates as applicable.

The DM transportation mode applies when:

- An address contains a P.O. Box and a street address is NOT present within the same line in the distribution file.
- An address is an APO, FPO, or U.S. Post Office destination.

The contractor must comply with all U.S. Postal Service regulations/requirements governing the preparation of Drop Ship Parcel Select DNDC/DSCF and/or Parcel Select rate mailings which are in effect at the time of the mailing, including the issuance of the required USPS forms (mailing statements), the weighing of shipments (mail manifests), etc.

Mailings which do not qualify for Drop Shipments must be mailed Parcel Select.

Mailings that do not qualify for Parcel Select postage rates must be mailed reimbursable Standard Post. Contractor must create the Standard Post mailing label and the label must contain the same information and format required for the Parcel Select label (excluding the Parcel Select mailing indicia). Contractor must apply the appropriate postage to each mailing. Contractor will be reimbursed for Standard Post postage by submitting a properly completed Postal Service (or equivalent) form with the voucher for billing.

The contractor is cautioned that "Postage and Fees Paid" Parcel Select indicia may only be used for mailing material produced under this contract.

The contractor MUST meet with local postal authorities before the start of production to make arrangements for verification and DNDC/DSCF Parcel Select manifest approvals. The Domestic Mail Manual and other related USPS publications for Parcel Select mailings must be adhered to by all mailers.

The U.S. Postal Service will require that each DNDC/DSCF rate mailing be deposited at a time and location specified through an appointment procedure. The contractor/mailer will be responsible for scheduling the deposit of all DNDC/DSCF rate mailings at least 5 workdays in advance by contacting the manager, logistics and distribution, or designee, at the designated DNDC/DSCF, etc. The contractor/mailer must comply with the scheduled time.

Mailing Manifests: Contractor must provide mailing manifests on 2-part NCR paper. Part 1 is the USPS copy, and Part 2 is the contractor copy. Contractor must weigh at least 10 full cartons containing copies to determine the accurate weight for each carton size. This procedure is both necessary and critical for providing an accurate manifest to the Postal Service for verification purposes.

USPS Plant-Verified Drop Shipments: On or before the date in the schedule, the contractor MUST submit its detailed plant-verified drop shipment plan for direct shipments to the DNDC/DSCFs, etc. The contractor must include all costs for preparing and implementing this plan in the total bid price (a separate charge will not be allowed). The detailed plan must be in the format shown in **Exhibit 8** for each shipment. The detailed plan must include the GPO jacket number and must be emailed to: <u>Roy.M.Murdoch@irs.gov</u>, <u>Joseph.i.Anidiobi@irs.gov</u>, and <u>Theresa.L.Skyrm@irs.gov</u> The Government will approve or disapprove the drop shipment plan within three (3) workdays after receipt. NOTE: At Government's option, Internal Revenue bills of lading (IRBLs) may be furnished.

Reimbursement for the actual freight costs for drop shipping will be made from copies of the commercial carrier freight bills that must be submitted with the contractor's invoice, and each freight bill must show the shipping cost and weight of the shipment." If the contractor utilizes a freight consolidator, payment will be made with the submission of the contractor's invoices showing actual charges to the contractor. Reimbursed freight costs will not be subject to any "prompt payment discounts. The contractor must provide the scheduled dates for dropping at the DNDCs/DSCFs. Contractor must include copies of the USPS Form 8125 that have been signed at the recipient destination along with their freight bills and invoices or a Track/Trace report showing the appointment dates and USPS confirmation numbers. Freight charges must not exceed those in the submitted drop shipment plan, except for allowable fuel surcharges. Current allowable fuel surcharges must be included in the drop shipment plan.

The contractor must provide adequate space at the mailing facility for postal employees to perform the necessary verifications. IRS will not apply for plant load authorization or plant verified drop shipment, this will be the contractor's responsibility. It is also the responsibility of the contractor, or their mailer, to ensure that their mailing documentation is completed in a timely manner and submitted to all applicable USPS offices. NOTE: Contractor/Mailer should give at least 72- hour notice for pickup of full truckload shipments.

The postal employee verifying the mail will provide a signed copy of Form 8125 (Plant-Verified Drop Shipment Verification and Clearance (PVDS) document. The CONTRACTOR/MAILER is responsible to ensure that this document travels with the mail and is made available for examination upon the request of the postal service at the destined DNDC/DSCF.

Drop Shipment Schedule: Within three (3) workdays of mailing complete, the contractor must email the scheduled dates and volumes for dropping at the DNDC/DSCFs to <u>Theresa.L.Skyrm@irs.gov</u> Contractor must furnish a completed Drop Shipment Schedule in a similar format as shown in **Exhibit 9**.

Priority Mail (if required): A carton label will be provided for any cartons which must be shipped priority mail. The contractor must print the necessary quantity of priority mail labels required. Priority mail labels must be affixed to the top of

each carton. Hand stamping of priority mail cartons is unacceptable. IRS priority mail must be entered in to the contractor's local post office for mailing. Contractor will provide manifests for delivered permit mail labels. The contractor must prepare the appropriate postal service forms for turnover to the local postal authorities.

5.2 <u>SMALL PACKAGE CARRIER (SPC) Contractor's City Shipments</u>: Contractor must ship via SPC Ground services when the SC transportation mode applies.

The SC (also known as SPC) transportation mode applies when:

• A street address is a non-expedited (ground) shipment weighing less than 750lbs to one destination within the 48 contiguous states, Alaska, Hawaii, or Puerto Rico.

NOTE: When an address contains both a P.O. Box and a street address, and the shipment weighs less than 750lbs but is NOT an APO, FPO, or U.S. Post Office location, contractor must disregard the P.O. Box and utilize the street address. In addition, the SPC label must not contain the P.O. Box.

• International packages (if required) weighing less than 500 lbs to one destination will be sent via small package carrier World Wide Express services.

• Expedited (air) shipments (if required) weighing less than 500 lbs. to one destination within the 48 contiguous states, Alaska, Hawaii or Puerto Rico must be sent via small package carrier 2nd Day air services.

The IRS will notify the contractor when expedited shipments are required. Contractor must not use Next Day or Second Day Air options unless authorized by the IRS.

The IRS will provide an IRS small package account number. The Contractor must notify Terri Skyrm at <u>Theresa,L.Skyrm@irs.gov</u> at least 10 days prior to the first scheduled ship date to ensure an account number has been established, and/or is valid. If there is any uncertainty concerning the instructions for small package carrier shipments, the contractor must notify Terri Skyrm at least one (1) week prior to the first ship date for clarification.

If multiple small package carriers are to be used, an account number will be assigned for each carrier. Contractor is required to ship IRS copies using the IRS designated carrier(s) and their assigned account number(s), or the contractor will be responsible for any additional shipping costs incurred by the Government.

Contractors are required to use a two-part manifest shipping report for each carrier that includes both a summary page and detailed shipping pages. The summary page is compiled using the information from the detailed shipping pages. The summary page must include the following information: 1) ship date; 2) shipper name; 3) complete address; 4) account number; 5) requisition number; and 6) totals for number of pieces and weight categorized by zone with grand totals for each.

The detailed shipping pages should include the following information for each package listed: 1) Account Number; 2) consignee's name; 3) complete consignee address; 4) zone; 5) weight; and 6) the matching shipper receipt portion of the traceable label. The original copy of the report should accompany the shipment.

The contractor's must notify UPS of the amount to be picked up to allow for the carrier to provide adequate equipment for the pickup.

Email Notification: When an email address is present in the .csv distribution files, the contractor is required to send a same-day email notification of the shipment to the email address listed. All email notifications must include the following: IRS product short title; scheduled delivery date; recipient's name and address; number of packages; type of service; weight; SPC tracking number and a link to the SPC website; and reference numbers (reference field 1 (IRS requisition number and GPO jacket number) and reference field 2 (IRS type of account and account number (i.e. p123456789 or TF123456A). **See Exhibit 10**.

NOTE: All returned emails should be set to automatically forward to: wi.tdfps.upsundelive@irs.gov

Within three (3) workdays of shipping complete, the contractor must email the SPC shipping manifest including a "TRACK IT" link for each destination to <u>Theresa.L.Skyrm@irs.gov</u>.

5.3 <u>MOTOR FREIGHT (MF) Contractor's City Shipments</u>: Contractor must ship via Motor Freight when the total shipping weight to a single destination is 750lbs or more, unless otherwise instructed by the Government. All Motor Freight shipments will be completed by an Internal Revenue Bill of Lading. IRBL(s) will be furnished to the contractor electronically

by the IRS Postal & Transport Policy Office. If an IRBL(s) is/are not provided at least seven (7) workdays prior to the first shipment date, the contractor must notify Roy Murdoch @ 309-556-5076 or <u>Roy.M.Murdoch@irs.gov</u>, or Joseph Anidiobi @ 469-801-0747 or <u>Joseph.i.Anidiobi@irs.gov</u> immediately to make arrangements to receive IRBLs. The contractor will be required to complete information including but not limited to: total weight of shipment; number of cartons; number of pallets on the IRBL(s) prior to shipment.

The IRBL(s) will have designated carriers identified that provide special negotiated freight rates for IRS shipments. Contractor must contact the designated carrier listed on the IRBL at least five (5) days prior to first ship date to schedule a date and time for pickup. If the contractor has any difficulty getting the designated carrier to confirm a scheduled pickup, contractor must immediately contact Roy Murdoch or Joseph Anidiobi between the hours of 8:30 AM and 4:00PM eastern standard time.

The contractor must not change the designated carrier(s) without prior written approval from the IRS. In the event the designated carrier(s) cannot be utilized, or if the contractor experiences a problem with the designated carrier, the contractor must immediately contact Roy Murdoch @ 309-556-5076 or Roy.M.Murdoch@irs.gov, or Joseph Anidiobi @ 469-801-0747 or Joseph.i.Anidiobi@irs.gov to obtain alternate carrier(s) authorization. NOTE: If the contractor uses a carrier other than the designated carrier without prior written approval from the IRS, the contractor will be held responsible for any additional shipping costs incurred.

Multiple Truckload Shipments: Whenever possible full truckloads should be utilized (e.g., use a full truckload and a partial truckload rather than two partial truckloads). The contractor will be provided multiple IRBLs for shipments to an individual destination exceeding a truckload. Only one bill of lading should be released for each truckload.

The contractor is accountable to the IRS for all IRBL(s) furnished under this contract. Use of IRBLs for shipments not authorized by the IRS is strictly prohibited.

Within two (2) workdays of shipping complete, the contractor must email IRBLs containing truckers' signatures and dates copies were picked up from contractor's plant to <u>Theresa.L.Skyrm@irs.gov</u>

In addition, contractor must notify IRS of all unused IRBL numbers furnished under this contract. Notification of unused IRBL numbers must be emailed to <u>Theresa.L.Skyrm@irs.gov</u>. Any unused bills of lading must be destroyed by the contractor.

5.4 <u>AIR FREIGHT SHIPMENTS (if required)</u>: The contractor will be notified by the IRS if Air Freight Shipments are required. Air bills will be provided by the IRS for shipments weighing 500lbs or more to a single destination. Shipments weighing less than 500lbs must be sent via UPS Air Express – Next or Second Day delivery. The contractor must contact the designated air freight carrier to coordinate all air shipments and, verify acceptance of pallets and maximum pallet weight is within that specific carrier's allowable weight limit.

Within two (2) workdays of shipping complete, the contractor must email IRBLs containing air freight carrier signatures and/or UPS manifest including a "TRACK IT" link for each destination to <u>Theresa.L.Skyrm@irs.gov</u>

5.5 <u>**DEPARTMENTAL RANDOM "BLUE LABEL" COPIES:</u>** The contractor MUST submit 200 departmental random copies at the completion of production to test for compliance against specifications. The contractor must divide their total quantity into equal sublots and select 1 copy from a different general area of each sublot. The contractor will be required to execute the "Certificate of Selection of Random Copies", furnished by GPO, certifying that copies were selected as directed.</u>

These randomly selected copies must be packed and identified by a special Government-furnished Blue label, affixed to each affected container. Shipping of blue labels for multiple items in a single container is strictly prohibited. Additional labels, if needed, are to be reproduced by contractor on Blue stock. The container and its contents shall be recorded separately on all shipping documents and sent to Internal Revenue Service, National Distribution Center, 1201 N. Mitsubishi Motorway, Bloomington, IL 61705-6613. Submit a copy of the SPECIFICATIONS and the signed Government-furnished "Certificate of Selection of Random Copies", along with the Departmental Random Copies.

SECTION 6 - QUALITY ASSURANCE

6.1 <u>**QUALITY ASSURANCE LEVELS AND STANDARDS**</u>: The following levels and standards shall apply to these specifications:

Product Quality Levels:

(a) Printing Attributes -- Level III.

(b) Finishing Attributes -- Level III.

Inspection Levels (from ANSI/ASQC 21.4):

- (a) Non-destructive Tests -- General Inspection Level I.
- (b) Destructive Tests -- Special Inspection Level S-2.

Specified Standards: The specified standards for the attributes requiring them shall be: Attribute Specified Standards for the attributes requiring them shall be:

P-7. Type Quality and Uniformity

P-8. Halftone Match (Single and Double Impression)

P-9. Solid and Screen Tint Color Match

Specified Standard Government furnished electronic files Government furnished electronic files Pantone Matching System

SECTION 7-----PRODUCTION SAMPLES:

Contractor must send <u>5</u> production samples per the schedule to: IRS, Room C6-446, Attention: Terri Skyrm, (240) 613-5497, 5000 Ellin Road, Lanham, MD 20706. **NOTE:** *These copies are to be considered sample copies and WILL NOT be included in the quantity ordered and MUST NOT be included in the quantity billed.* Shipping of these samples must be borne by the contractor and sent overnight by traceable means. In addition, contractor must NOT include these copies on **IRS Forms 2040 and 9659.**

SECTION 8 – OFFERS (BIDS):

Offers must include the cost of all materials and operations for the total quantity ordered in accordance with these specifications.

BILLING ADJUSTMENTS DUE TO SCHEDULED QUANTITY CHANGES (+ or -) AND THE SUBTRACTION OF UNDELIVERABLES WILL BE AT THE CONTRACTOR'S "ADDITIONAL RATE". Prices for these "ADDITIONAL RATES" submitted must be based on a continuing run and must be EXCLUSIVE of all preliminary charges and will not be a factor in determining award.

Bidder MUST submit a price or NC (No Charge) for each line item in Sections 8.1, 8.2, and 8.3 on the following page. If an entry of NC is entered it shall be held the bidder intends to furnish those individual items at no charge to the Government.

Transportation charges are NOT a factor in determining award.

PAYMENT: Submitting invoices for payment via the GPO fax gateway (if no samples are required) utilizing the GPO barcode coversheet program application is the most efficient method of invoicing.

Instruction for using this method can be found at the following web address: http://winapps.access.gpo.gov/fms/vouchers/barcode/instructions.html.

Invoices may also be mailed to: U.S. Government Publishing Office, Office of Financial Management, Attn: Comptroller, Stop: FMCE, Washington, DC 20401.

For more information about the billing process refer to the General Information of the Office of Finance web page located at https://www.gpo.gov/how-to-work-with-us/vendors/how-to-get-paid.

Bidder must state in the bid, the location (city and state) of the plant(s) from which this product will be shipped. Award will be made to the low responsible offeror whose offer is determined to be fair and reasonable.

Bidder must fill out, initial/sign as indicated on pages 15 and 16 of these specifications.

PREAWARD SURVEY: In order to determine the responsibility of the prime contractor or any subcontractor, the Government reserves the right to conduct an on-site preaward survey at the contractor's/subcontractor's facility or to require other evidence of technical, production, managerial, financial, and similar abilities to perform, prior to the award of a contract.

BID SUBMISSION: Submit bid in pre-addressed envelope furnished with solicitation or send to: U.S. Government Publishing Office, Bid Section, Room C-848, Stop: CSPS, 732 North Capitol Street, NW, Washington, DC 20401. Facsimile bids in response to this solicitation are permitted. Facsimile bids may be submitted directly to the GPO Bid Section, Fax No. (202) 512-1782. The Jacket number and bid opening date must be specified with the bid. Refer to Facsimile Bids in Solicitation Provisions of GPO Contract Terms, GPO Publication 310.2, as revised January 2018. Hand delivered bids are to be taken to: GPO Bookstore, 710 North Capitol Street, NW, Washington, DC, between the hours of 8:00 a.m. and 4:00 p.m., prevailing Washington, DC, time, Monday through Friday. The contractor is to follow the submission instructions posted in the Bid Submission/Opening area. If further instruction or assistance is required, call (202) 512-0526.

8.1 Printing and Binding approx. 12,465,340 tax packages (i marking, packing and sealing containers, palletizing, staging	, and shipping/mailing	approx. 32,804 cartons.	1
Bidder must state the cost of preparing and implementing the	e drop shipment plans in	ncluded in the total bid above.	
8.2 Prices for Quantity Changes: Regardless of final page original Purchase Order price by the difference between the b			
		"ADD'L RATE"	
Printing and Binding	p	er 1, 000 copies\$	
 8.3 Labeling, addressing, packing and sealing, palletizing, Purchase Order price by the difference between the number of cartons utilized based on the final quantity 8.4 Company name, address, contact name and telephone numperform on this contract. 	approximate cartons st	ated in the bid quantity and the number of arton	of
8.5 Location of shipping point/staging area:			-
City	State	Zip Code	
8.6 Location of Post Office from which copies will be mailed	1:		
City	State	Zip Code	
8.7 Name of Contact person: Email address (required)			

8.8 At the same time invoice and associated documentation is submitted to GPO for payment, contractor MUST email a copy to $\underline{\text{Theresa.L.Skyrm@irs.gov}}$.

DISCOUNTS: Discounts are offered for payment as follows: _____Percent, _____ calendar days. See Article 12 "Discount" of solicitation Provision in GPO Contract Terms (Publication 310.2).

AMENDMENT(S): Bidder hereby acknowledges amendment(s) number(ed) _____

BID ACCEPTANCE PERIOD: In compliance with the above, the undersigned agree, if this bid is accepted

Within_____calendar days (60 calendar days unless a different period is inserted by the bidder) from the date for receipt of bids, to furnish the specified items at the price set opposite each item, delivered at the designated points(s), in exact accordance with specifications.

NOTE: Failure to provide a 60 day bid acceptance period may result in expiration of the bid prior to award.

BIDDER'S NAME AND SIGNATURE: Unless specific written exception is taken, the bidder, by signing and submitting a bid, agrees with and accepts responsibility for all certifications and representations as required by the solicitation and GPO Contract Terms - Publication 310.2. When responding by fax or mail, fill out and return one copy.

Bidder		
	(Contractor Name)	(GPO Contractor's Code)
		(Street Address)
		(breet riddess)
	(C	ity – State – Zip Code)
Ву	(Printed Name, and Tit	tle of Person Authorized to Sign this Bid)
	(Signature)	(Date)
	(Telephone Number)	(Email)
Contracting Offic	er Review: Date:	Certifier: Date:
conducting offic	(Initials)	(Initials)

Production and Mailing Report

Complete this form daily for **each** product monitored. Be sure to change the Date Submitted field each day. The QM Submitting field must show the name of the QM submitting this report. The entry in a production operation (printed, imaged, etc.) must be the total for that day and that operation. Do not use commas in the quantities, they format automatically and the total will display in the Cumulative Totals row.

Contractor	City, State
Product(s)	GPO Jacket(s)
QM Submitting	Date Submitted

Date	Printed	Bound/Finished	Imaged	Inserted	Other ()	Mailed
Cumulative Totals						

Comments (EX: SC or BMC mail totals or production notes.)

Distribution / Shipping List

Requisition number	Jacket nu	umber	Print order number	Origina	ator symbols	Contractor code		Date	
Item (Form, Document, P	Publication	, Notice etc.)	Catalog number	Revisio	on date 🗌 Reprint	Ship date	FOB con	tractor city	
					Revison		FOB des	tination	
Printing specialist		Phone number	Distribution analyst		Phone number	Carton quantity	Weight facto		stated below are
								🗌 each 🗌	pads sheets sets rolls
Title/Description									

Remarks

OPN	IRS Centers	Order Quantity	Ship Quantity	Date Shipped
			_	
			_	
			-	

ELITE Distribution List

Beginning Oct 1, 2011, contractor lists provided by Distribution Requirements personnel will be provided in comma delimited format versus Microsoft Excel. This will provide for a smaller file size, resulting in a more efficient transmission. Additionally, the new distribution files will have additional fields added. The new fields will reduce the amount of file manipulation needed by the contractor and allow for easier direct import into a shipping system.

Below is an overview of fields that will be included in the new file, along with the corresponding field in the UPS WorldShip system software.

IRS Header Title	Length	UPS WorldShip Field Name
Program_Account	12	Reference Field 2
Contact	35	Attention
Phone	15	Telephone
Extension		
Organization	35	Company or Name
Supplementary_Address	35	Address Line 1
Delivery_Address	35	Address Line 2
City	35	City or Town
State	5	State/Province/County
Zip	9	Postal Code
Country	5	Country/Territory
Email_Address	50	Recipient Email Address
Email_Notification	1	QVN (Quantum View Notification) or
		Return Notification Option, Also used for:
		* QVN Ship Notification
		* QVN Delivery Notification
Loading_Dock	1	Not Used for Small Package
Inside_Delivery	1	Not Used for Small Package
Suggested_Transportation	2	DM = Domestic Mail (United States Postal
		Service MUST be used)
		SC = Small Package Carrier
		MF = Freight (Bill of Lading Required)
		AF = Air Freight (Bill of Lading Required)
Requisition_Jacket_Number	20	Reference Field 1
SKU	18	
Short_Title	20	
Product_Quantity	8	
Product_Cartons	4	
Product_Weight	4	
Shipment_Cartons	4	Number of Packages
Shipment_Weight	4	Actual Weight
Service_Type	3	Service Type (GRD = Ground)
Package_Type	2	Package Type (CP = Consumer Packaging)
Failed_email_address	50	Failed Email Address
Email_Ship_From_Name	3	QVN or Return Notification Ship From
		Company or Name
Email_Memo_Body	150	QVN or Return Notification Memo

Print Form

IRS Publishing Postage Report

(Return this form by email using the email button above)

IRS	Agency cost code	GPO state code	GPO contractor code	Material group	
USE ON	Printing Services Specialist email address	IRS requisition number	GPO jacket number	Print order number	Program number
Ę					

Instructions: Once this form is received, the contractor must: 1) Fill in the data fields below; 2) Electronically attach all postage statements to this form to create a new portable document format (PDF) file; 3) Rename the new PDF file per the contract specifications; and, 4) Use the "Submit" button at the top of this form to email the new PDF to the IRS. **DO NOT SCAN** any page of Form 13456.

Name of contractor

Total # of pieces maile	d =	Total # of copies mail	led =	Total po	stage amount	t=	
							-
							-
				-			-
							_
							- 1
							-
							-
· · · · · · · · · · · · · · · · · · ·		· · · · · · · · · · · · · · · · · · ·					
						·	-
							_
							_
(Example) 22201	1-12-2013	55,145	95,212	\$12	,234.56	3602-G Penalty Permit	
Zip Code of Post Office used for mailing	Date on Postage Statement	Pieces Mailed	Copies Mailed	Postag	ge Amount	Postage Statement Type	
Mailing start date (mm/d		Mailing end da	te (mm/dd/yyyy)		 Mailings Wave 	of	
Contact person at contra	actor	Contact persor	n phone number (include	area code)	Email addres	s of contact person	

Add Attachment

View Selected Attachment Remove Selected Attachment

List of Attachments

Instructions for Form 13456, IRS Publishing Postage Report

Publishing Specialist Instructions: Publishing Specialists must complete the fields in the "IRS Use Only" section of the form. Once these fields are complete, use the "Lock IRS Fields" button at the top of the page to lock the fields and allow the "Email" and "Continuation Page" buttons to be visible. Then attach the Form 13456 in a separate email and send it to the contractor.

Contractor Instructions: Contractors must complete and submit via email a portable document format (PDF) file to the IRS within three (3) workdays after each turnover of the product to the USPS. Details to fill in the data fields, rename the PDF, and email the PDF are below. **Scanned pages of the Form 13456 will not be accepted.**

1) Fill in contractor and postage data fields

Form 13456 is provided as a fillable PDF file. Each field for the contractor to complete is listed below with specific instructions as needed.

- Name of contractor
- Contact person at contractor's office
- Telephone number of contact person
- · Email address of contact person
- Mailing start date: The date the first piece is mailed
- Mailing end date: If not all pieces were sent on the start date, this is the date the last piece is mailed
- Mailings: (Optional). Check this box to note there will be multiple mailings
- Wave: (Optional). Check this box to note that the multiple mailings will be sent in "waves". Use the blank fields next to this check box to distinguish the number of current wave from the number of total waves.
- Zip Code: The ZIP code of the post office from which pieces are mailed
- Date on Mailing Statement: The mailing date on the postage statement
- · Pieces Mailed: The number of envelopes, containers, or cartons, etc., that is mailed
- Copies Mailed: The total number of items inside each envelope, container, or carton, etc., that is mailed
- Postage Amount: The total dollar amount listed on each postage statement
- **Postage Statement Type:** Use the pull down menu to designate which type of postage statement (i.e. USPS Form 3602, 3602-R, 3605, 3600, 3607R) was used.

Form 13456 must contain only postage information for the IRS requisition number at the top of the form. Contractor **must not** combine postage associated with multiple print order/requisition numbers on a single form.

If all the lines on the front of Form 13456 are filled in, use the "Add New Mailing Rows" button to add another row of data fields.

2) Electronically attach postage statements to Form 13456

Use the "Add Attachment" button at the bottom of Form 13456 to attach postage statement copies. This PDF file must contain the front page of Form 13456 and all continuation sheets (if applicable); and, copies of all postage statements that are associated with the requisition number listed on Form 13456. This results in a new PDF.

3) Rename the new PDF as per the contract specifications

Prior to emailing the new PDF file, the contractor must rename the file. The PDF file must be named using nine (9) digits of the IRS Requisition Number, the first five (5) digits of the Post Office Zip Code, Mailing start date (MM/DD/YY), Mailing end date (MM/DD/YY) and .pdf (see below).

Example: For requisition number 20YY-12345, the file name will be: 20YY-12345_16625_01-02-YY_01-15-YY.pdf.

In the event the "mailing start date" and the "mailing end date" are the same, the contractor must enter the same date twice in the renamed file (see below).

Example: For requisition number 20YY-18345, the file name will be: 20YY-18345_16625_01-02-YY_01-02-YY pdf.

4) Email the new PDF (Form 13456 with all attached postage statements)

- Use the "Email to IRS . . . " button on the front of Form 13456 to email the PDF to:
 - postage@publish.no.irs.gov; and, to the
 - Publishing Specialist's email address

The PDF file should be sent in a single email when possible. The total file size of the email must be 10 MB or less. If the file size is larger than 10 MB, the contractor must create multiple PDF files, and add a suffix to the end of each file name starting with the letter "a" then "b", etc. (i.e. 20YY-18345_16625_01-02-YY_01-15-YYa.pdf).

The contractor is responsible for the accuracy of the information returned to the IRS. Any delay or missing data could result in a delay of payment.

United States Postal Service

Postage Statement — Package Services

Post Office: Note Mail Arrival Date & Time (Do Not Round-Stamp)

(Bound Printed Matter, Library Mail, Media Mail, Parcel Post, and Parcel Select

Us	e this form f	or all Packag	ge Service	es. Only	[,] Library M	lail and Me	dia Mail ı	nay be cor	nbined.			
	Permit Holder's Email Address If	Name and Addres Any	ss and	Telephone	9	Name and Ac Mailing Agent than permit he	(If other	Telephone			ress of Individua r Which Mailing I e <i>rmit holder</i>)	
er						,	,			(
Mailer												
	CAPS Cust. Re	ef. No								Customer No.		
	Customer No.		Drococci	ing Catego		Customer No.				Customer No.		
	Post Office of Ma			ing Categor	'y	Mailing Date		Federal Agence	cy Cost Code	Statement Seq	.No. No. & Typ	e of Containers Sacks
б		Permit Imprint Metered	Parce	ls		Weight of a \$	Single Piece	ро	unds	Total Pieces		Flat Trays
Mailing	Permit #			ng Based o		If Sacked, Ba				Total Weight		Flat TTays
2		ate Pieces, Enter	_		eight 🗌 Both		nt 🗌 20 Pou	nds				Pallets
	Matching and Co	oding <i> I</i>										Other
		Select all that a		_		вПС	D&E\$	6				
								Postage	(Add pa	rts totals)		
		ostage Affixed (C	Check one) Co	omplete if th	ne mailing inclu	udes pieces be	aring metered		d stamps.			
				et Pos	tage Du			affixed from				
Postage	For USPS Use C	Dnly: Additional P								•/		
0 SO		l payment to ne				-	Total A	diustad	Postago	Affixed		
		nit imprint - choo			tal in box for Total Adjusted Postage Affixed Total Adjusted BPM Postage Permit Imprint							
	Report Total Postage in	AIC 131	Total	Adiua		-				•		
	Applicable AIC (Permit imprint	AIC 124								t Imprint		
	only)	AIC 223		-						t Imprint		
Ľ	agent signs thi agrees to pay	gnature certifies is form, the age any deficiencies	nt certifies t s. In additio	that he or n, agents	she is authoi may be liable	rized to sign of a sign of	on behalf of ciencies res	the mailer, an ulting from m	nd that the m atters within	nailer is bound their responsil	by the certification by the ce	ation and ge, or control.
ation	comply with all	eby certifies that postal standar	ds and that	the mailin	ng qualifies fo	or the rates ar	nd fees clair	ned; and that	the mailing	does not conta	in any matter	prohibited by
Certific		egulation. I undet t to criminal and						rmation on th	is form or wh	no omits inform	nation requeste	ed on this form
Se						Privac	y Notice: F	or informatio	n regarding o	our Privacy Po	licy visit www.	usps.com
	Signature of Mai	5				Name of	Mailer or Age	ent			Telephone	
	Weight of a Sing	le Piece			Is figure at left If "Yes," Ret	t adjusted from ason	mailer's entri	es?	Yes 🔲 N	lo		
	Total Pieces	 Total	Weight	pounds								
Σ	Total Postago									Ba	und Stomp (Dog	uiro d
e Only	Total Postage	ion Porformed 2 //	Chook One)								und Stamp (Req e Mail Released	
Use	Yes	ion Performed? (0 No	Sheck One)									
PS	concerning: (1) e	this mailing has b eligibility for postag ration (<i>and presol</i>	ge rates clain	ned;								
NS	(3) proper compl(4) payment of a	etion of postage s nnual fee; and	statement;	·	Date Mailer N	otified	Contact		By (Initials)			
	(5) sufficient fund USPS Employee	ds on deposit <i>(if re</i>	equired)		Print USPS E	mployee's Nam	e		Time	AM		
										PM		

Read Prior to Producing or Labeling Cartons

Labels MUST be generated from the PDF file provided. Handwritten updates are not allowed on any label. If these instructions are not followed, the Contractor will be held responsible for all re-labeling charges.

Section I – Prior to Producing Label

- 1) Contact the IRS for a new carton label if any of the following fields are blank when the label is received: (a) Catalog number, (b) Revision, (c) Requisition number, (d) Product number, or (e) Product title.
- 2) Fields for Contractor to Update Electronically: (a) Carton # of # (see number Section I, 3 below); (b) From address;
 (c) To address (see exception under Section II, 2, Cartons via Small Package Carrier (SPC) below); and (d) Carton quantity (if carton quantity is blank, it must be updated with the correct packing quantity).
- 3) Automated Carton # of # fields: To print the correct number of labels for each address with sequential carton numbers, input the total number of cartons in second # field and press "Print Labels" button. Warning: Once the print button is pressed, printing cannot be canceled. Be sure all information is correct prior to printing.
- 4) Printing: Labels must be produced same-size in black ink on white paper.
- 5) Proof: An electronic proof of the label may be required if indicated on the contract or print order.

Section II – Labeling for Shipment

- 1) Cartons: All cartons must have IRS shipping label affixed to one end of the carton only (never on top, long-side, or bottom).
- 2) Cartons via Small Package Carrier (SPC): Affix SPC label to top of carton on edge nearest to IRS label. If shipping via SPC to the IRS National Distribution Center, leave the "To (Consignee)" address field blank.
- 3) Small SPC packages/boxes/envelopes via SPC: Affix IRS label to front of package and SPC label to the back. This includes advance distributions and IRS samples.

cut here

 cut here

Carton Shipping Label

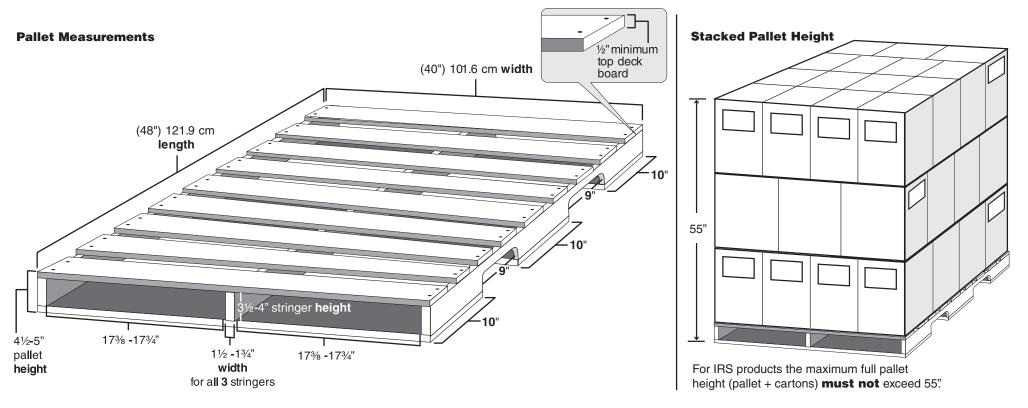
Department of the Treasury Publishing and		yst	Phone number	Carton #	of #	
Internal Revenue Service						
GPO Jacket number		Print order number		Program number		
From (Contractor name and	address)		To (Consignee)			
Catalog number	Revision (YYY	Y-MM-DD)				
Product number (Form, Doct	ument, Publicati	ion, etc)	Product title			
Corton quantity	Doguiaition nu	mhor ()()(anan)				
Carton quantity	Requisition nu	mber (YY-nnnnn)				

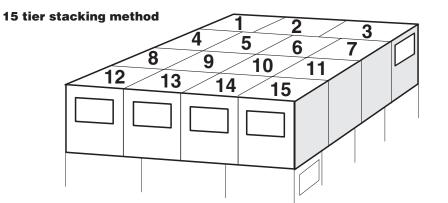
Exhibit 7



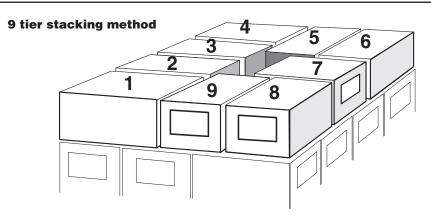
IRS Pallet Specifications

All shipments delivered to the National Distribution Center (NDC), must conform to the specifications outlined in this document. To ensure shipments are 100% compliant and received by the NDC, please reference Publication 4803 and any relating information outlined in the work contract specifications. Non-conformance to the specifications of this document, the standards described in Publication 4803 and or specific instructions outlined in the work contract specifications, may result in corrections at the vendor's expense.





Shipments requiring palletization of cartons for non-Standard (i.e products that are not and can not be folded down to an $8.5' \times 11'$ size without destroying the functionality or integrity of the product) IRS products should be stacked using this 15 tier method.



Products that are 8.5' x 11' or can be folded to those dimensions are considered standard IRS products and should be stacked using this 9 tier method.

Example Format for Proposal of Drop Shipping Costs

Destination	Piece Count	Approx. Weight		Postal	Freight	Net Savings	Net Postage	Number of
Destination	Fiece Count	Without Tare	With Tare	Discounts	Charges	iver Savings	Cost	Transit Days
BMC San Francisco, CA								
BMC New Jersey, NJ								
BMC Dallas, TX								
BMC Seattle, WA								
BMC Jacksonville, FL								
BMC Sub-Total								
SCF San Diego, CA								
SCF Flushing, NY								
SCF Grand Prairie, TX								
SCF Portland, OR								
SCF Tampa, FL								
SCF Sub-Total								
Grand Total								

Exhibit 9

Drop Shipment Schedule

DNDC/DSCF Scheduled Drop Date Volume

Recipient Delivery Date

Sample of UPS Quantum View Notify Email generated from File:

This message was se	ent to you at the request of IRS to notify you that the
electronic shipment ir physical package(s) r	nformátion below has been transmitted to UPS. The may or may not have actually been tendered to UPS for e actual transit status of your shipment, click on the
Important Delive	ry Information
Message from IRS: The IRS is shipping y A & B within the next	our order of F 1040, F 1040 A, F 1040 EZ, F 1040 SCH 5 days.
Scheduled Delivery	: 20-May-2011
Shipment Detail	
Ship To: JOANNE GENTRY AGAWAM PUBLIC L 750 COOPER ST AGAWAM MA 010012177 US	IBRARY
Number of Package	
-	GROUND
-	80.0 LBS
UPS Service: Weight: Tracking Number:	<u>1Z7621240392525675</u> 1: 10-15324/309-654